



ANALYSIS OF TEACHERS' FEEDBACK ON CURRICULUM -2022-2023

QUESTIONNAIRE

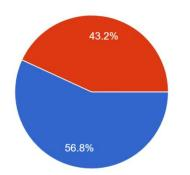
Directions: For each item please indicate your level of satisfaction with the following statement by choosing \square a score between 0 and 4.(4 – strongly agree, 3 - agree, 2 – not sure, 1 – disagree, 0 – strongly disagree)

De	Description		3	2	1	0
1.	Syllabus is suitable to the course.					
2.	Syllabus contains application oriented papers					
3.	Syllabus contains materials for soft skill development.					
4.	Curriculum has prospects for higher education.					
5.	Curriculum gives scope for Employability.					
6.	Aims and objectives of the syllabus are well defined and clear to students.					
7.	Curriculum includes skill based subjects and Non-Major papers.					
8.	Electives offered in the curriculum are relevant to the course.					
9.	Syllabus encourages extra learning, field trips, industry visits.					
10	The allocation of the credits to the course is appropriate.					
11	Syllabus inculcates ethical values and concern for the society.					
12	The course improves the problem solving skills of the student.					

Any other Suggestions for the improvement of the teaching, learning and evaluation:

Gender

146 responses





Gender	Percentage
Male	56.8
Female	43.2
Total	100

Department 146 responses

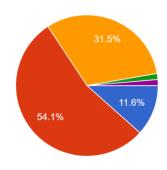
7.5%

BOTANY
BUSINESS ADMINISTRATION
CHEMISTRY
COMMERCE
COMPUTER APPLICATIONS
COMPUTER SCIENCE
ECONOMICS
ENGLISH
1/3

Department	Percentage
Botany	6.2
Busi Admin	1.4
Chemistry	6.8
Commerce	6.8
Comp App	2.7
Comp Sci	6.8
Economics	7.5
English	10.3
History	4.1
Maths	6.2
Micro Bio	2.7
Physics	8.2
Political Sci	2.1
Psychology	0.0
Public Admin	1.4
Social Work	2.1
Statistics	4.1
Tamil	10.3
Vis Com	2.7
Zoology	7.5
Total	100

Designation

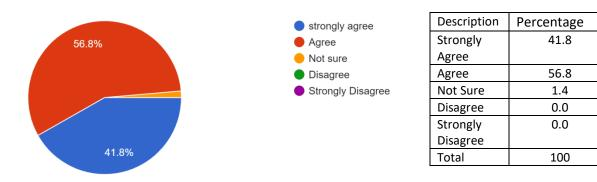
146 responses



Associate Professor
 Assistant Professor
 Government Guest Lecturer
 PTA Guest Faculty
 CLP Guest Faculty

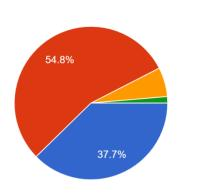
Designation	Percentage
Associate Prof	11.6
Assistant Prof	54.1
Govt Guest	31.5
Lecture	
PTA Guest	1.4
Lecture	
CLP Guest	1.4
Lecture	
Total	100

Syllabus is suitable and relevant to the course.
 146 responses



2. Syllabus contains application oriented papers.

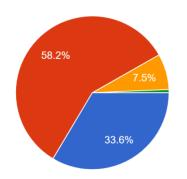
146 responses



Strongly agree
Agree
🛑 Not sure
Disagree
Strongly Disagree

Description	Percentage
Strongly Agree	37.7
Agree	54.8
Not Sure	6.2
Disagree	1.3
Strongly	0.0
Disagree	
Total	100

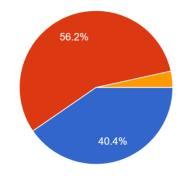
Syllabus contains materials for soft skill development.
 146 responses



Strongly agree
Agree
Not sure
Disagree
Strongly Disagree

Description	Percentage
Strongly Agree	33.6
Agree	58.2
Not Sure	7.5
Disagree	0.7
Strongly	0.0
Disagree	
Total	100

4. Curriculum has prospects for higher education. 146 responses

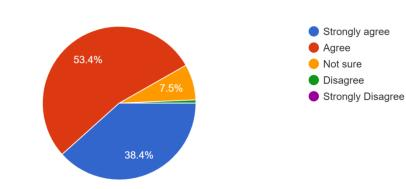


Strongly agree
le Agree
🛑 Not sure
Disagree
Strongly Disagree

Description	Percentage
Strongly	40.4
Agree	
Agree	56.2
Not Sure	3.4
Disagree	0.0
Strongly	0.0
Disagree	
Total	100

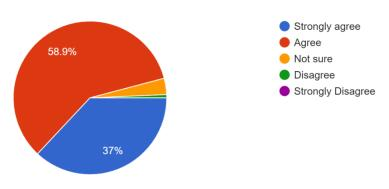
5. Curriculum gives scope for Employability.

146 responses



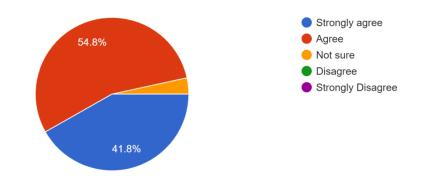
Description	Percentage
Strongly Agree	38.4
Agree	53.4
Not Sure	7.5
Disagree	0.7
Strongly	0.0
Disagree	
Total	100

6. Aims and objectives of the syllabus are well defined and clear to students. 146 responses



Description	Percentage
Strongly	37
Agree	
Agree	58.9
Not Sure	3.4
Disagree	0.7
Strongly	0.0
Disagree	
Total	100

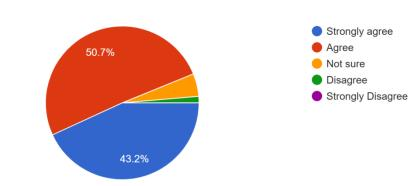
7. Curriculum includes skill based subjects and Non-Major papers. 146 responses



Percentage
41.8
54.8
3.4
0.0
0.0
100

8. Electives offered in the curriculum are relevant to the course.

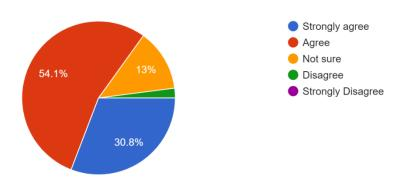
146 responses



Description	Percentage
Strongly Agree	43.2
Agree	50.7
Not Sure	4.8
Disagree	1.3
Strongly	0.0
Disagree	
Total	100

9. Syllabus encourages extra learning, field trips, industry visits.

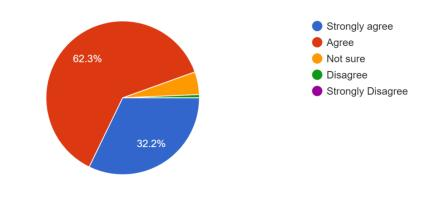
146 responses



Description	Percentage
Strongly Agree	30.8
Agree	54.1
Not Sure	13
Disagree	2.1
Strongly	0.0
Disagree	
Total	100
Total	100

Г

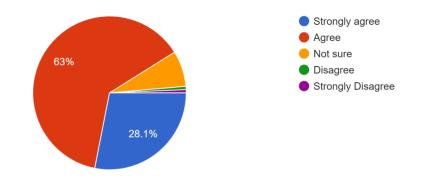
10. The allocation of the credits to the course is appropriate. 146 responses



Description	Percentage
Strongly Agree	32.2
Agree	62.3
Not Sure	4.8
Disagree	0.7
Strongly	0.0
Disagree	
Total	100



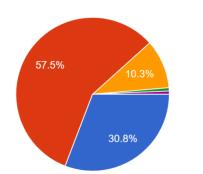
146 responses



Description	Percentage
Strongly Agree	28.1
Agree	63
Not Sure	7.5
Disagree	0.7
Strongly	0.7
Disagree	
Total	100

12. The course improves the problem solving skills of the student.

146 responses





Description	Percentage
Strongly Agree	30.8
Agree	57.5
Not Sure	10.3
Disagree	0.7
Strongly	0.7
Disagree	
Total	100